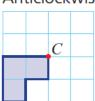
Copy the following diagrams into your books and follow the instructions given:

1. Rotate these shapes about the point C by 90° in the given direction.

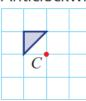
a Clockwise



b Anticlockwise



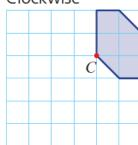
c Anticlockwise



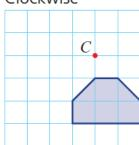
Try just rotating a point or a side first. Then join to form the image shape.



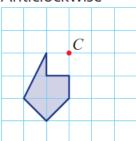
d Clockwise



Clockwise

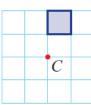


f Anticlockwise

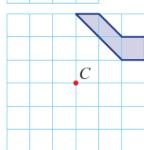


2. Rotate these shapes about the point C by 180° .

а



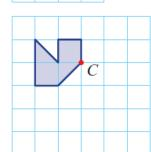
d



b



е



C



f

